

# ANNUAL REPORT

is to enrich the quality of community life through a diversity of healthy leisure pursuits and a heightened appreciation of our natural world.

# Welcome!

With over 800 acres of land, 45 parks, four beaches, and nine facilities, the Park District of Highland Park is one of the largest and most diverse districts in Illinois.

This past year was like no other. The COVID-19 pandemic required the Park District to shut down facilities and limit it's ability to offer programs at a time when the community needed recreation services more than ever for their physical, mental, and emotional health. In a typical year, we offer over 3,000 programs. In 2020, the Park District only offered 2,160 programs and was required to limit enrollment due to social distancing mandates. With creativity and a retooling of programs, the Park District was able to safely offer a mix of virtual and in-person programs, including adult/youth variety, athletics, early childhood, art, dance, ice skating, tennis, swimming, golf, gymnastics and tennis. A new on-demand fitness service, "On the Go Fitness," was introduced for only \$5 per month. Proceeds were given to the Parks Foundation for reinvestment in scholarships and other free fitness opportunities for the community. Socially distanced events throughout the year such as HP Hauntings, Polar Parade, reverse trick-or-treating, drive-in movies, and outdoor fitness classes under a new heated tent provided the community with additional outlets for safe recreation.

survey. The survey results influenced updates to the Park District's 10-year master plan (GreenPrint 2024), aligning them with current and future resident needs, community values, and the Park District's changing demographics. The Park District of Highland Park is dedicated to being an excellent, accountable, ethical, and sustainable organization based on its strong commitment to its mission, vision, and values. GreenPrint 2024 and other key planning mechanisms such as the Park District's annual Capital Plan allow us to stay on track to achieve our goals. The Park District completed major capital repair and replacement initiatives from

the Capital Plan during the Pandemic in 2020, including a compressor replacement and new ice rink refrigeration system at Centennial Ice Arena, roof replacement at

In 2019, the Park District completed a community-wide attitude and interest

Deer Creek Racquet Club, filtration restoration at Hidden Creek Aqua Park, and a shoreline protection project at Rosewood Beach. Construction also started at The Preserve of Highland Park. The new one-of-a-kind natural area for passive recreation includes green lawns, nature-based play areas, specialized native gardens, restored woodlands, and walking and biking trails that

connect neighborhoods, downtown Highland Park, and regional biking trails.

During 2020, revenues decreased significantly due to closure caused by the

Additionally, while the tax extension increased year over year, due dates for

Coronavirus Pandemic, delayed and diminished tax collections, and reduced capital grants and contributions. With the complete closure of all facilities and programming cessation beginning on March 14, 2020, coupled with gradually limited re-opening and reduced programming, the District took in \$3,797,604 less in charges for services than in 2019.

property taxes were delayed, and the 2020 tax collections were carried into April 2021. Over \$300,000 in property taxes related to 2020 were collected in April of 2021, and the decrease from 2019 versus 2020 financials is \$51,350. Grant and contribution opportunities were also significantly diminished in 2020 due to the Pandemic. The Park District's significant gain in reserves was achieved due to a

substantial reduction in expenses, including a decrease in payroll, a salary and hiring freeze, and staff furloughs. Additionally, having facilities closed and programming eliminated, the costs generally attributed to their functions were significantly reduced or eliminated. Like the outdoor aquatic center, some facilities and programming that annually lose money were never opened or offered, thus saving even more. The District also reacted to the Pandemic by maintaining larger than usual operating cash on hand until operations could return to normal to ensure that all debt service requirements would be funded, as well as any emergency maintenance at facilities or properties. Most special events were canceled, thus saving thousands more in expenses. Fiscal year 2020 showed government-wide revenue totaling \$19.7 million while expenses totaled \$16.1 million, resulting in a balanced budget and an increase to a

totaled \$59.6M, of which \$21.1M is unrestricted and may be used to meet ongoing obligations. In 2020, the Park District of Highland Park invested over \$4.4M in its infrastructure. Park District of Highland Park is a careful steward of taxpayer funds and is in a strong financial position as it maintained its Aaa rating with Moody's Investors Service, the highest rating possible, due in part to the District's sizable tax base,

Net Position of \$3.6 million. On December 31, 2020, the District's Net Position

sound financial operations, and strong management.

Assets

Inventory

**Accrued Payroll** 

**Accrued Interest** 

Other Payables

Unrestricted

Revenue

**Property Taxes** 

**TOTAL NET POSITION** 

**TOTAL LIABILITIES & NET POSITION** 

## as of December 31, 2020 summarized Cash and Investments 22,528,798 Receivables - Net of Allowances 13,784,411

Statement of Net Position

Prepaids	67,936
Net Capital	54,723,278
Other Non Current Assets	9,519,502
Deferred Outflows	345,535
TOTAL ASSETS	\$100,981,988
TOTAL ASSETS  Liabilities	\$100,981,988

Current Portion-Long Term Debt 2,619,713 18,715,494 **Noncurrent Liabilities Deferred Inflows of Resources** 18,053,075 **TOTAL LIABILITIES** \$41,394,510 **Net Position** Net Investment in Capital Assets 37,659,759 Restricted 782,043

**Park District of Highland Park** 

Actual vs. Budget

Year End 2020

**Budget** 

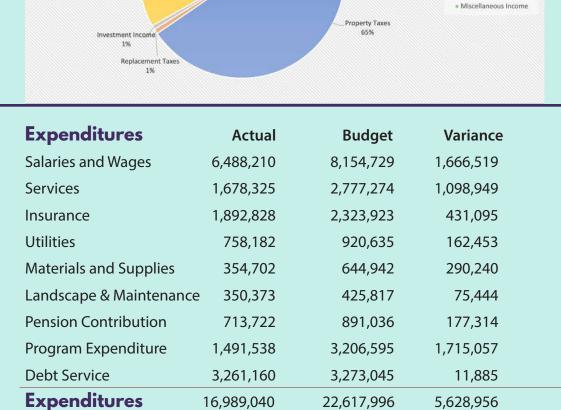
13,363,199

**Actual** 

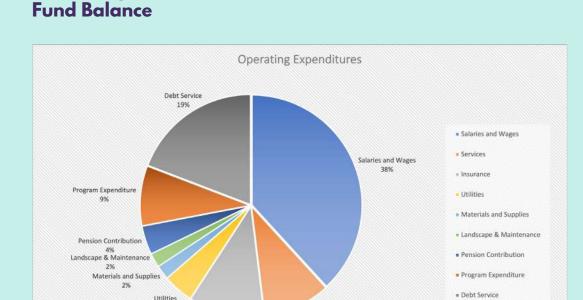
12,911,897

#### 156,195 160,000 Replacement Taxes (3,805)Investment Income 127,651 170,000 (42,349)Charges for Services 5,812,200 10,367,930 (4,555,730)**Grants and Donations** 364,868 40,000 324,868

Miscellaneous Income 360,613 195,423 165,190 Revenues 19,733,424 24,296,552 (4,563,128)Operating Revenue Miscellaneous Income Grants and Donations Charges for Services Property Taxes Replacement Taxes



**Capital Outlay** 4,485,755 7,862,427 3,376,672 21,474,795 **Net Change In** (1,741,371)(6,183,871)(13,568,756)





### The budget process begins

in June, with final Board approval in January. Once finalized, the budget does not sit on the shelf. Staff utilizes the budget as a working tool that guides operational decisions. Monthly, the Board reviews the YTD budget to actual financial statements.






Recreation Association) **Outstanding Program of** the Year for ParkSchool

• IPRA (Illinois Parks and

**AWARDS** 



# The Park District of Highland Park maintains

**INVESTORS SERVICE** 

a Aaa rating with Moody's Investors Service.



12,528

198,362

25,687

970,268

21,145,676

\$59,587,478

\$100,981,988

**Variance** 

(451,302)